3Q 2017 Results Presentation

14 November 2017



Forward Looking Statements

- This presentation contains forward-looking statements (within the meaning of the U.S. Private Securities Litigation Reform Act of 1995) and information relating to Abengoa that are based on the beliefs of its management as well as assumptions made and information currently available to Abengoa.
- Such statements reflect the current views of Abengoa with respect to future events and are subject to risks, uncertainties and assumptions about Abengoa and its subsidiaries and investments, including, among other things, the development of its business, trends in its operating industry, and future capital expenditures. In light of these risks, uncertainties and assumptions, the events or circumstances referred to in the forward-looking statements may not occur. None of the future projections, expectations, estimates or prospects in this presentation should be taken as forecasts or promises nor should they be taken as implying any indication, assurance or guarantee that the assumptions on which such future projections, estimates or prospects have been prepared are correct or exhaustive or, in the case of the assumptions, fully stated in the presentation.
- Many factors could cause the actual results, performance or achievements of Abengoa to be materially different from any future results, performance or achievements that may be expressed or implied by such forward-looking statements, including, among others: changes in general economic, political, governmental and business conditions globally and in the countries in which Abengoa does business; changes in interest rates; changes in prices; decreases in government expenditure budgets and reductions in government subsidies; changes to national and international laws and policies that support renewable energy sources; inability to improve competitiveness of Abengoa's renewable energy sources; extensive governmental regulation in a number of different jurisdictions, including stringent environmental regulation; Abengoa's substantial capital expenditure and research and development requirements; management of exposure to credit, interest rate, exchange rate and commodity price risk; the termination or revocation of Abengoa's operations conducted pursuant to concessions; reliance on third-party contractors and suppliers; acquisitions or investments in joint ventures with third parties; unexpected adjustments and cancellations of Abengoa's backlog of unfilled orders; inability to obtain new sites and expand existing ones; failure to maintain safe work environments; effects of catastrophes, natural disasters, adverse weather conditions, unexpected geological or other physical conditions, or criminal or terrorist acts at one or more of Abengoa's plants; insufficient insurance coverage and increases in insurance cost; loss of senior management and key personnel; unauthorized use of Abengoa's intellectual property; Abengoa's substantial indebtedness; Abengoa's ability to generate cash to service its indebtedness; changes in business strategy; and various other factors indicated in the "Risk Factors" section of Abengoa's balaty inspective personel; unauthorized use of Abengoa's intellectual property; Abengoa's substantia
- Should one or more of these risks or uncertainties materialize, or should underlying assumptions prove incorrect, actual results may vary materially from those described herein as anticipated, believed, estimated, expected or targeted.
- Abengoa does not intend, and does not assume any obligations, to update these forward-looking statements.
- This presentation includes certain non-IFRS financial measures which have not been subject to a financial audit for any period.
- The information and opinion, contained in this presentation are provided as at the date of this presentation and are subject to verification, completion and change without notice.



3Q 2017 Highlights & Business Update

Financial Review

3 Main Take-Aways



3Q 2017 Highlights & Business Update

Highlights of the period

Increase in business activity, improvement in profitability and progress in the sale of assets



- Continuing satisfactory results in terms of safety
- EBITDA of €69 million registered in the first 9 months, 182 million if adjusted for nonrecurring items
- Abengoa has been awarded €1.1 billion in new contracts in 2017, with €367 million in the third quarter. Engineering and construction backlog reaches €1.9 billion
 - Q3 additions to backlog include a bio-refinery from municipal solid waste in the US, with project value of \$205 million
- Net profit of €4,733 million for the period, driven by non-recurrent financial income from the financial debt write-off
- Agreement reached with Algonquin for the sale of 25% stake in Atlantica Yield and creation of new JV for the international development and construction of energy and water infrastructure projects
- Key milestones in the short term include sale of remaining 16.5% stake in Atlantica Yield and completion and sale of A3T
 ABENGOA

Commitment to Health & Safety

605 and 842 days without fatal accidents among Abengoa personnel and its subcontractors personnel, respectively

Dec-16

Mar-17

Jun-17

Sep-17

ABENGOA



1. LTIR = (N° Accidents with leave /N° hours worked) * 1,000,000

- 2. TRIR = (N° Accidents with&without leave /N° hours worked)* 1,000,000
- 3. SR = (N^{\circ} absent days /N^{\circ} hours worked)* 1,000

Note: figures as of September 2017.

Sep-16

Summary Financials

Improvement in business activity and operating profitability. Net result driven by the one-off positive impact of the financial restructuring

Key Consolidated Figures					■ Revenues of €1,100 million, up 5% with respect to		
(€ million)	3Q 2017	3Q 2016	Change Sep'16		2016 due to increase in project execution in Middle East and South America and start-up of concessional		
Revenues	1,100	1,043	5%		assets		
EBITDA	69	(90)	177%	_	 EBITDA of €69 million, €182 million if adjusted for non-recurring items 		
EBITDA margin	6%	(9)%	n.a	Financial	 Operating profit of €(250) due to asset impairments 		
EBIT	(250)	(682)	63%		• Net Income of €4,733 million determined by non-		
Net Income	4,733	(5,413)	187%		recurring financial result from the restructuring		
	•				 Financial debt of €5,491⁽¹⁾ million to be further reduced by the proceeds of the sale of Atlantica 		
	3Q 2017	H1 2017	Change		Yield		
	50 2017		H1′17		 Bookings of ~€1.2 million and total backlog of 		
Financial Debt	5,491	5,578	(2)%		€1.9 million		
Backlog	1,896	1,909	(1)%	Business	 Sale of 25% stake in Atlantica Yield and creation of a JV for project development 		
(1) Out of which, €1.8 billi	on correspond to cor	npanies that are held	d for sale.		 Next milestones: sale of 16.5% stake in Atlantica Yield and A3T 		

Update on Asset Disposal Plan

Important milestone achieved in the sale of stake in Atlantica Yield

ABENGOA

Bioenergy Assets pledged to the new financing 1G & 2G bioethanol **Bioenergy** 1G bioethanol Agreement reached with Algonquin to Europe Ø. sell 25% stake in Atlantica Yield **Biodiesel AB San Roque** Yield Algonquin retains option to purchase **Bioenergy** 1G bioethanol remaining 16.5% stake under the Brazil same conditions⁽¹⁾ 50 MW CSP – tower in South Africa Ongoing Creation of AAGES, a JV for the ÷Ö: 100 MW - trough in South Africa development of new projects SPP1 150 MW hybrid CC+CSP in Algeria **Expected closing in January 2018** 60,000 m3/day in Ghana Ongoing (200,000 m3/day in Algeria 240 MW gas-fired cogeneration plant in Cogeneration Chennai 100,000 m3/day in India Ongoing Mexico under construction, completion expected by Q3 2018 ("A3T") **Brazil T&D** 9,750 Km in Brazil Ongoing Release of remaining funds in escrow expected by completion of full sale of Atlantica Yield 45 Norte III 924 MW combined cycle in Mexico Consent process to modify escrow long **stop date** of 31st December 300-bed hospital in Brazil -0-**Real Estate** Various assets

(1) Subject to the approval of the United States Department of Energy.

Update on Legal Proceedings

Homologation of Restructuring Agreement in Spain

"Recuperaçao Judicial" Brazil Recent ruling in Spain implies recognition of €72 million of additional financial debt. Important milestone reached for the resolution of the Brazilian insolvency proceedings

- On October 30, the Mercantile Court of Seville N
 ^o 2 issued a ruling discharging the complement to the original judgment
 - Confirms that none of the effects of the MRA shall be applicable to those credits, and
 - Judgment cannot be interpreted as an amendment of the original terms of each contractual relation, nor as an executive title to enforce such credits. It shall be the civil courts who will assess the effects of the judgment case by case
- **Recognition of €72 million as short-term corporate debt**, above the thresholds in the financial agreements for a potential default
 - On October 27, prior to the ruling, the company had already obtained relevant waivers from creditors, eliminating any potential event of default
 - Temporary reclassification of ~€1.4 bn of restructured debt as short-term, to be reversed in the FY 2017 accounts
- On November 8, the Court **approved** the homologation of the restructuring plan agreed with the creditors, including the sale of the operating transmission assets.
- In early December the Court will receive additional potential bids for the operating transmission assets. Proceeds from the sale will be used to repay local debt.

Financial Review

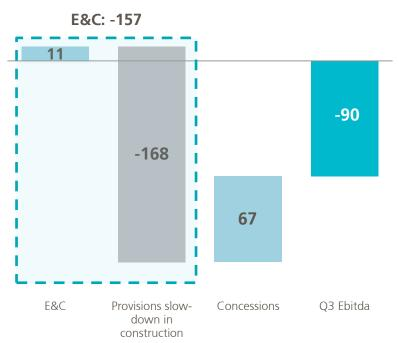
EBITDA Bridge

Excluding one-off adjustments, EBITDA would have reached €182 million, a significant improvement with respect to €78 million in 2016

Figures in € million



EBITDA September 2017



EBITDA September 2016

E&C Bookings

5

Abengoa has been awarded in 2017 new projects for a total value of ~€1,150 million (€367 million during third quarter)

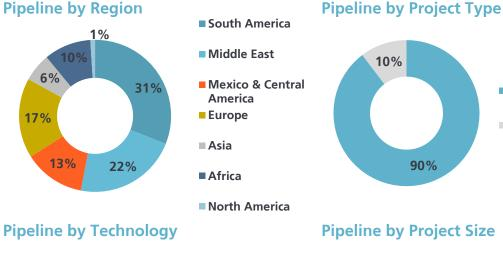
Main projects awarded in 2017

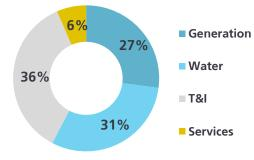
\wedge	Agadir	Morocco	 275,000 m3/day desalination plant for the supply of drinking and irrigation water
	Shuaiba III	Saudi Arabia	• 250,000 m3/day desalination plant for the supply of potable quality water
	Water sanitation	Uruguay	 Several water sanitation and supply projects in Aceguá, Ciudad de la Costa and Montevideo.
			 5-year contract for the electrification and maintenance of 250 km of railway
R	Network Rail	UK	line in southern England
	Los Changos - Kimal	Chile	Construction of 140 Km high voltage transmission line and two sub-stations
M	25 de mayo	Argentina	 High voltage transformer station
	Fulcrum	USA	 10 mgal/year aviation biofuel plant from municipal solid waste in USA
	Lieja Hospital	Belgium	 Mechanical installations for the new building: air-conditioning, ventilation, building management system, and associated electrical installations
\sim			

E&C Commercial Opportunities

Abengoa will leverage on its pipeline to continue building up its project backlog

- Abengoa currently has a pipeline of identified projects that amounts to €23,788 million ⁽¹⁾
- Identified projects in line with the new strategic guidelines:
 - Majority of third-party EPC projects
 - Increasing weighting of smaller projects







Turnkey

Concession

P&L Snapshot

Net Income driven by the one-off effects of the implementation of the financial restructuring

Figures in €M	9m 2017	9m 2016
Revenues	1,100	1,043
EBITDA	69	(90)
Depreciation & Amortisation	(49)	(153)
Asset impairment	(251)	(283)
Operating Profit	(250)	(682)
Net Financial Income / (Expense)	5,887	(937)
Associates under equity method	16	(572)
Profit (Loss) before Income Tax	5,653	(2,191)
Income Tax (expense)/benefit	(598)	(119)
Discontinued Operations, net of tax	(319)	(3,093)
Minorities	(3)	(10)
Profit Attributable to the Parent	4,733	(5,413)

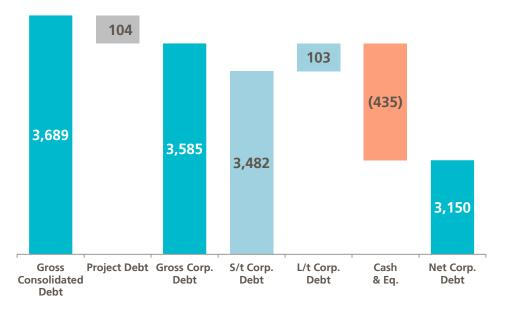
- **Operating Profit** impacted by:
 - Sale of Norte III
 - Non-recurring E&C provisions of €127 million.
 - Impairment of certain assets, mainly Zapotillo, Khi and Accra
- Financial result driven by:
 - Positive impact of the debt write-off and capitalisation as a consequence of the financial restructuring
 - Less financial expenses from default interests and execution of guarantees
- **One-off tax expense** of €519 million as a result of the positive result of the financial restructuring
- Discontinued operations: Bioenergy and transmission lines in Brazil

ABENGOA

Financial Debt Structure

Financial debt to be further reduced in the short term with the sale of Atlantica Yield

Financial Debt as of September 30, 2017⁽¹⁾ (€ million)



- Impact of the latest court ruling in Spain:
 - Additional €72 million in short-term financial debt
 - Temporary re-classification of €1,4 billion as short-term, to be reversed in FY17 results
- Approximately \$515 million of debt will be re-paid as a result of the sale of 25% stake in Atlantica Yield
- Abengoa currently has €323 million in bonding lines for its commercial activity
- In addition, Abengoa's liabilities include approximately
 €1.8 billion of financial debt corresponding to companies classified as held for sale (mainly transmission lines and bioenergy in Brazil)

(1) Financial debt accounted for at fair value.

3 Main Take-Aways



Main Take-Aways

Increase in business activity, improvement in profitability and progress in the sale of assets

- Continuing satisfactory results in terms of safety
- EBITDA of €69 million registered in the first 9 months, 182 million if adjusted for nonrecurring items
- Abengoa has been awarded €1.1 billion in new contracts in 2017, with €367 million in the third quarter, taking the engineering and construction backlog to €1.9 billion
 - Q3 additions to backlog include a bio-refinery from municipal solid waste in the US, with project value of \$205 million
- Net profit of €4,733 million for the period, driven by non-recurrent financial income from the financial debt write-off
- Agreement reached with Algonquin for the sale of 25% stake in Atlantica Yield and creation of new JV for the international development and construction of energy and water infrastructure projects
- Key milestones in the short term include sale of remaining 16.5% stake in Atlantica Yield and completion and sale of A3T
 ABENGOA





Financial Debt: Maturity Profile

Post restructuring financial debt with improved maturity profile

Figures in € million	Sep 30,2017	Maturity
Corporate Financial Debt ⁽¹⁾		
New Money 1	1,045	2021 ⁽²⁾
New Money 2	241	2021 ⁽²⁾
Old Money	1,387	2022 / 2023 ⁽³⁾
Loan - Centro Morelos	126	Short term (Repaid on October 31, 2017)
Loan - Centro Tecnológico Palmas Altas	78	Short term (Secured debt under negotiation with financial entities)
Abengoa Mexico Bonds (Cebures)	108	Short term (Under local insolvency proceeding)
Overdue confirming	42	Short term
Guarantees	113	Short term
Derivatives	40	28 million short-term, 12 million long-term
Other corporate debt	405	314 million short-term, 91 million long-term
Total Corporate Financial Debt	3,585	
Project Finance	104	Project debt: 92 million short-term, 12 million long-term
Total Financial Debt	3,689	

- (1) New Money 1, New Money 2, Old Money accounted for at fair value, the rest of the debt at amortized cost. Excludes debt from companies classified as Held for Sale.
- (2) Accounted for as short-term debt as expectation is to repay during 2018.
- (3) Temporarily accounted for as short-term debt as a consequence of the latest Seville court resolution. More information in consolidated accounts.

Results by Segment

		Revenues			EBITDA	
(Figures in € million)	3Q 2017	3Q 2016	Δ%	3Q 2017	3Q 2016	Δ%
Engineering and Construction						
Engineering and Construction	976	934	4,5%	(3)	(157)	98%
Total	976	934	5%	(3)	(157)	(98)%
Concession-type Infrastructure						
Solar	46	26	77%	29	16	81%
Water	36	47	(23)%	22	33	(33)%
Cogeneration and other	42	36	17%	21	18	17%
Total	124	109	14%	72	67	7,5%
Total	1,100	1,043	5.5%	69	(90)	177%

Consolidated Cash Flow

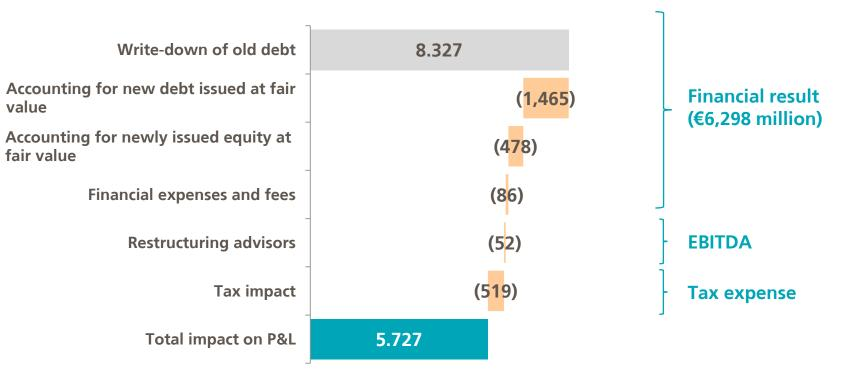
	Figures in €million	Q3 2017	Q3 2016
Operating Activities	Profit for the period from continuing operations	5,055	(2,310)
	Non-monetary adjustments & others	(5,106)	2,152
	Profit for the period adjusted by non monetary adjustments	(51)	(158)
	Working capital	(100)	(135)
	Net interests & tax paid	(61)	(58)
	Discontinued operations	37	47
	A. Cash generated from operations	(175)	(304)
Investing Activities	Total capex invested	(125)	(190)
	Other net investments	68	454
	Discontinued operations	17	(251)
	B. Cash used in investing activities	(40)	13
Financing Activities	Other disposals & repayments	133	4
	Discontinued operations	11	245
	C. Net cash from financing activities	144	249
	Net Increase / (Decrease) of cash & equivalents	(71)	(42)
	Cash beginning of the year	278	681
	Translation differences, discontinued operations	(28)	(307)
	Cash end of the year	179	333



Impact of Financial Restructuring on P&L

One-off financial income from the write-down of restructured debt, partially offset by tax, restructuring advisors fees and other expenses

Figures in € million



ABENGOA

Significant Milestones

Sale of 25% stake in ABY and creation of AAGES

Sale of 25% stake in Atlantica Yield to Algonquin

- Price of \$24.25 per share ⁽¹⁾
- Upside of up to additional \$0.60 per share through earn-out structure
- Algonquin retains option to purchase remaining 16.5%⁽²⁾ stake under the same conditions
- Expected closing in January 2018

(1) Gross price paid by Algonquin. Net proceeds are subject to certain deductions.

(2) Subject to approval of the United States Department of Energy.

Abengoa-Algonquin Global Energy Solutions ("AAGES")

- Joint venture for the international development and construction of energy and water infrastructure
- Agreement will foster Abengoa's EPC and O&M businesses

3Q 2017 Results Presentation

14 November 2017

